ULTRA CLEAN VALVES

ULTRA-CLEAN DIAPHRAGM VALVES



UGI/SERIES







INDEX - ULTRA-CLEAN DIAPHRAGM VALVES HP GRADE COMPACT 427 410 **COMPACT MODEL** 402 **HIGH PRESSURE SURFACE-MOUNT** VALVE SERIES **COST EFFICIENT ULTRA** 430 STANDARD METAL 411 **FLOW CONTROL** 403 SEAT MODEL CLEAN METAL 2LM 3LD **DIAPHRAGM VALVE HMC** AIR OPERATED, STANDARD MODEL HIGH TEMP. 412 431 404 **METAL SEAT MANUAL OVERRIDE** 2LN (HYBRID) COMPACT MODEL **ECONOMIC** 413 432 3/4" HIGH-FLOW 405 **METAL SEAT** DIAPHARGM **2LDS12** 3LE **VALVE** HD **LOW-PRESSURE HIGH PRESSURE HIGH PRESURE** 414 434 406 **DIAPHARGM** MODEL **HIGH FLOW METAL SEAT** VALVE 3LS **HIGH PRESSURE MULTI PORT GENERAL PURPOSE** 415 438 407 **METAL SEAT MONOBLOCK** EVZ 31 H **VALVE** HMB/2BE **DIAPHRAGM ULTRA FAST HIGH-PRESSURE** 408 421 444 AIR-OPERATED **DIAPHARGM** 2LH **VALVES** VALVE HM UF / UFS **HIGH PRESSURE SURFACE-MOUNT COMPACT WELDED** 450 409 426 **HIGH-FLOW SERIES CHECK VALVE** 2LS HMS CMW



UCV MODEL SELECTION TABLE

Make the initial choice, taking the application parameters into account.

Pressure	Temperature	Gas	Seat Material	Cv	Valve	Туре
ricssuie	Temperature	Gas	Jour Material		UHP Grade	HP Grade
				~0.1 —	2LE 2LM	
	-10~60°C (14~140°F)		——— PCTFE ——	~0.3	2LD 2LC HM*	EV EVZ HD*
				~0.7 ———	2LD	EVZ
				~2.5	— 2LDS12	
				~0.1	2LE 2LM	
		Inert Gas ——	PI	~0.3	2LD 2LC HM*	EVZ
Low-Pressure ≤ 1MPa (150 psi)	-10~150°C (14~300°F)			~0.7	—— 2LD——	EVZ
				~0.3 ——	—— HMS	
				~0.1	3LE	
		Active Gas——	METAL	~0.3	3LD 3LN	
				~0.7	3LD	
	-10~200°C		PFA	~0.25 ———	— UF	
	(14~392°F)			~0.6——	— UF	
	-10~250°C (14~480°F)		METAL	~0.7 ——	3LT	E) // l++
	-10~60°C (14~140°F)		PCTFE-	~0.23	2LH**-	EVH**
	10~40°C		PCTFE + 316L Stainless Steel	~0.3 —	—— НР —— 2LS	
High-Pressure ≤ 21MPa (3060 psi)	(14~100°F)	Inort Coo		~0.1	2LH**	EVH**
, , , , , , , , , , , , , , , , , , , ,	-10~150°C (14~300°F)	Inert Gas ——	——— PI ———	~0.3	2LS	
* 300 psi as an option		Active Co-		~0.1	3LH	
** 2300 psi as a standard		Active Gas ——	METAL	~0.3	3LS	

HP - High Purity **UHP** - Ultra High Purity

BASIC UCV STRUCTURES, GRADES AND SPECIFICATIONS

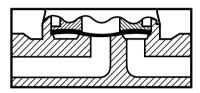
- UCVs are metallic diaphragm-operated valves. The diaphragm is made of a Ni-Co Alloy.
- UCVs are available with the following valve structures to meet ultra-high purity (UHP) and high-purity (HP) grades:
- A. All-metallic valves the highest UHP grade.

These valves are designed to be the ultimate solution, with polymer materials eliminated from their gas contact areas. Ideally suited for use with high-reactivity gases and in applications requiring fast gas replacement. It is also best suited for use as supply system valves for high-reactivity

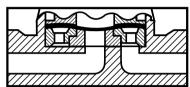
- **B.** Soft-seat valves, standard UHP grade/standard HP grade. HAM-LET MOTOYAMA Japan's standard line of valves using PCTFE (polymonochlorotrifluoroethyle) in the standard valve seats. The seat holders minimize the dead volume on the seat bottom, designed for enhanced reliability.
- **C.** Caulked-seat valves, general-purpose HP grade.

 HP valves using PCFTE (polymonochlorotrifluoroethyle) seats. Minimized seat volumes ease the problems of outgassing and seat creeping in line with the traditional design philosophy of UCV's.

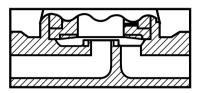
A. All-metallic valve







C. Caulked-seat valve



ш		JECT		CDADE	21	SERIES
	шч	1E3 I	UHP	GDADE.	. JL	SENIES

Туре	Size (inch)	(*****)		Working Temp.	Application	Drive	Feature
3LD	1/4 - 1/2	0.25 - 0.7	1MPa/150psi	-10~150°c	On-Off	Manual and Pneumatic	Multiuse
3LS	1/4 - 1/2	0.23 - 0.25	21MPa/3060 psi	-10~150°c	On-Off	Manual and Pneumatic	High-Pressure High Flow
3LT	1/2	0.7	1MPa/150 psi	-10~250°c	On-Off	Manual and Pneumatic	High-Temperature Use
3LH	1/8- 1/4	0.1	16MPa/2300 psi	-10~150°c	On-Off	Manual and Pneumatic	High-Pressure Use
3LE	1/8- 1/4	0.05-0.1	1MPa/150 psi	-10~150°c	On-Off	Manual and Pneumatic	Compact

STANDARD UHP** GRADE, 2L SERIES Polyimide (PI) seat is optionally selectable: working tmp.=-10 to 150°C

Туре	Size (inch)	Cv	Max. Working Pressure	Working Temp.	Application	Drive	Feature
2LE	1/4	0.05 - 0.1	1MPa/150 psi	-10~60°c	On-Off	Manual and Pneumatic	Compact
2LM	1/4	0.05 - 0.1	1MPa/150 psi	-10~60°c	Flow Control	Graduated Manual	Compact
2LD	1/4 - 1/2, 3/4	0.3 - 0.7, 2.2	1MPa/150 psi	-10~60°c	On-Off	Manual and Pneumatic	Multiuse
2LH	1/4	0.05 - 0.1	16.2MPa/2300 psi Option: 21MPa/3060 psi	-10~60°c	On-Off	Manual and Pneumatic	High-Pressure Use
НМ	1/4	0.3	1MPa/150 psi Option: 2MPa/300 psi	-10~60°c	On-Off	Manual and Pneumatic	Multiuse
HMC	1/4	0.25	1MPa/150 psi	-10~60°c	On-Off	Manual and Pneumatic	Multiuse
HMS	1/4	0.3	1MPa/150 psi Option: 2MPa/300 psi	-10~60°c	On-Off	Manual and Pneumatic	Multiuse
HMSC	1/4	0.27	1MPa/150 psi	-10~60°c	On-Off	Pneumatic	Multiuse
2LN HB	1/4	0.3	1MPa/150 psi Option: 2MPa/300 psi	-10~60°c	On-Off	Manual and Pneumatic	Multiuse
НМВ	1/4	0.3	1MPa/150 psi Option: 2MPa/300 psi	-10~60°c	On-Off	Manual and Pneumatic	Multiuse

STANDARD HP* GRADE, EV & EVZ SERIES Polyimide(PI) seat is optionally selectable: working tmp.=-10 to 150°C

Туре	Size (inch)	Cv	Max. Working Pressure	Working Temp.	Application	Drive	Feature
EV	1/4 - 1/2	0.3 - 0.7	1MPa/150 psi	-10~60°c	On-Off	Manual and Pneumatic	Multiuse
EVH	1/4	0.1	16.2MPa/2300 psi Option: 21MPa/3060 psi	-10~60°c	On-Off	Manual and Pneumatic	High-Pressure Use
EVZ	1/4-1/2	0.27-0.65	1MPa/150 psi	-10~80°c	On-Off	Manual	Caulked Seat

NOTE: Choose your valve seat material from the Valve Seat Selection Table (page 417) in this catalog.

*HP - High Purity

**UHP - Ultra High Purity



2LE SERIES

COMPACT MODEL

Metal Diaphragm Valves

Compact models from the Ultra Clean Valve series are made according to UHP specifications.

These models come with connection joints in 1/4", as a standard.

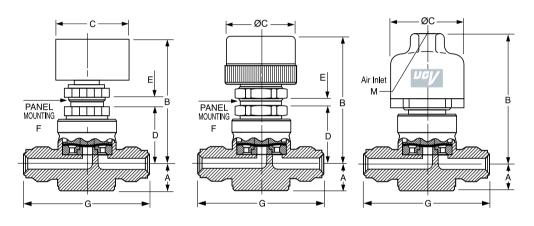
These valves fit into applications to which a minimum footprint is required.

- Compact designs for minimum footprint.
- A large choice of fluid-specific seat materials is available as an option.
- Electropolished surfaces

For details, please contact one of our field representatives.



STANDARD COI	STANDARD CONFIGURATION DIMENSIONS												
Part Number/ep	Size	End Connection	А	В	С	D	Е	F	G	1	J	К	М
2LES4Q-W	1/4	Extended Butt Weld	11	(52)	30	24.5	(4)	17	47			17	
2LEA4R-BV	1/4	Male HTC®	11	(54)	30	24.5	(4)	17		26	45	17	
2LES4C-FV	1/4	Swivel Female HTC®	11	(54)	32				66			17	Rc1/8

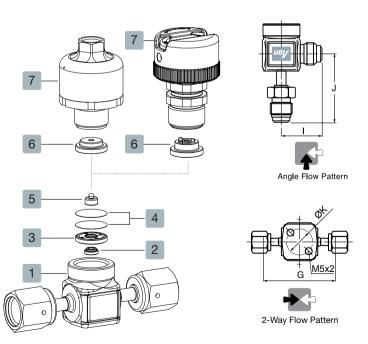


SPECIFICATIONS										
Size	Pressure	Temp.	Leak Rates							
SIZE	riessuie	Temp.	Cv	Inboard	Across Seat					
1/4	1MPa (150 psi)	-10 to 60°c (PCTFE) -10 to 150°c (PI)	0.1	3X10 ⁻¹² pa∙m³/sec Helium	3X10 ^{~10} pa∙m³/sec Helium					

ST	STRUCTURE										
	Parts	Material									
1	Body	Stainless steel, 316L Var or Vim/Var (1)									
2	Seat	PCTFE/PI (Polyimide)									
3	Seat Holder	Stainless steel, 316L Var or Vim/Var (1)									
4	Diaphragm	Co-Cr-Ni Alloy									
5	Act. Button	304 Stainless Steel									
6	Act. Button Holder	Stainless Steel, ASTM 630 H900									
7	Actuation Device	Aluminum									

⁽¹⁾ Per SEMI F20-0305

ORDERING INFORMATION



2LM SERIES

FLOW CONTROL

Metal Diaphragm Valves

Flow control models from the Ultra-Clean Valve Series are made according to UHP specifications. These models come with connection joints in 1/4", as a standard. Each valve is furnished with a handle-lock set screw with a vernier scale.

- Broad flow-control range of six and a half turns of the handle.
- A handle-lock set screw on the handle side.

STANDARD CONFIGURATION DIMENSIONS

■ Electropolished surfaces

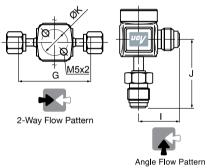
As these valves are designed to handle flow control tasks, the valve seat is not fully closed even at the position of division 0 on the vernier scale. Do not operate the handle in the direction in which the valve seat is closed past the position of division 0 on the vernier scale.

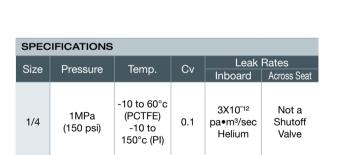


Part Number/ep	Size	End Connection	А	В	С	D	Е	F	G	ı	J	K
2LMS4V-W	1/4	Extended Butt Weld	11	(98)	23	26	(2.5)	20	47			17
2LMS4V-BW	1/4	Short Butt Weld	11	(98)	23	26	(2.5)	20	44.4			17
2LMA4V-BV	1/4	Male HTC®	11	(98)	23	26	(2.5)	20		26	45	17
2LMS4V-FV	1/4	Swivel Female HTC®	11	(98)	23	26	(2.5)	20	66			17
										Øс	- 1	

5

3

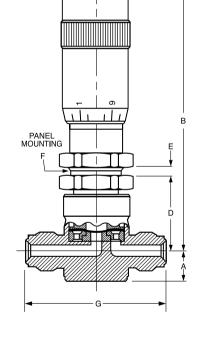




ST	STRUCTURE										
	Parts	Material									
1	Body	Stainless steel, 316L Var or Vim/Var (1)									
2	Seat	PCTFE/PI (Polyimide)									
3	Seat Holder	Stainless steel, 316L Var or Vim/Var (1)									
4	Diaphragm	Co-Cr-Ni Alloy									
5	Act. Button	304 Stainless Steel									
6	Act. Button Holder	Stainless Steel, ASTM 630 H900									
7	Actuation Device	Aluminum									

⁽¹⁾ Per SEMI F20-0305

ORDERING INFORMATION





2LD SERIES

STANDARD MODEL

Metal Diaphragm Valves

Standard models from the Ultra-Clean Valve Series are made according to UHP specifications.

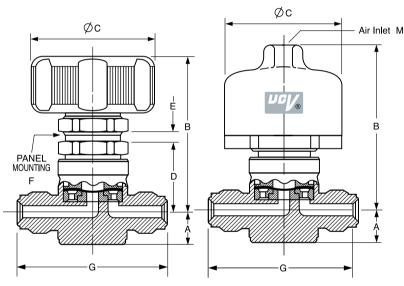
This model comes with connection joints in three sizes 1/4", 3/8" & 1/2" as a standard.

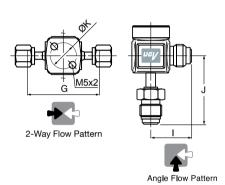
This valve comfortably fits into high-flow applications.

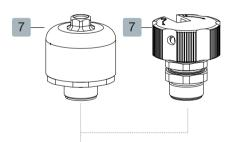
- Unique seat structure offers superb leak performance.
- Compact designs for a minimum foot print.
- Electropolished surfaces



STANDARD CO	STANDARD CONFIGURATION DIMENSIONS													
Part Number/ep	Size	End Connection	А	В	С	D	Е	F	G	Н	ı	J	К	М
2LDA4R-BV	1/4	Male HTC®	11	(63)	45	29	(4)	23	58	25	29	45	25	
2LDS4C-W	1/4	Extended Butt Weld	11	(65)	46				89				25	Rc1/8
2LDS4C-BW	1/4	Short Butt Weld	11	(65)	46				44.4				25	Rc1/8
2LDS6R-W	3/8	Extended Butt Weld	17.5	(67.5)	45	32.5	(4)	23	105	38			28	
2LDS8C-FV	1/2	Female HTC®	17.5	(73.5)	56				100				28	Rc1/8
2LDS8C-W	1/2	Extended Butt Weld	17.5	(73.5)	56				105				28	Rc1/8







SPEC	SPECIFICATIONS											
Size	Pressure	Temp.	Cv	Leak Rates								
SIZE	Fressure	Temp.	CV	Inboard	Across Seat							
1/4		-10 to 60°c	0.3	3X10 ⁻¹²	3X10 ⁻¹⁰							
3/8	1MPa (150 psi)	(PCTFE) -10 to	0.7	pa•m³/sec	pa•m³/sec Helium							
1/2	(/	150°c (PI)	0.7	Helium								

ST	STRUCTURE					
	Parts	Material				
1	Body	Stainless steel, 316L Var or Vim/Var (1)				
2	Seat	PCTFE/PI (Polyimide)				
3	Seat Holder	Stainless steel, 316L Var or Vim/Var (1)				
4	Diaphragm	Co-Cr-Ni Alloy				
5	Act. Button	304 Stainless Steel				
6	Act. Button Holder	Stainless Steel, ASTM 630 H900				
7	Actuation Device	Aluminum				
(1)	(1) D. OEM FOR 2005					





2LDS12 SERIES

3/4" HIGH-FLOW

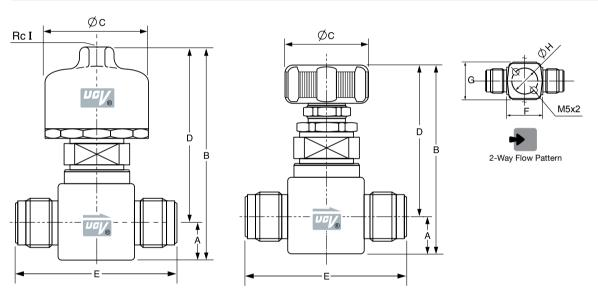
Metal Diaphragm Valves

Standard models from the Ultra-Clean Valve Series are made according to UHP specifications. This model comes with connection joints in 3/4" as a standard. This valve comfortably fits into high-flow applications.

- Unique seat structure offers superb leak performance.
- Compact designs for minimum foot print.
- Electropolished surfaces



STANDARD C	STANDARD CONFIGURATION DIMENSIONS										
Part Number/ep	Size	End Connection	А	В	С	D	Е	F	G	н	1
2LDS12R-BV	3/4	Male HTC®	23	109	45	86	97	46	45	35	
2LDS12R-FV	3/4	Swivel Female HTC®	23	109	45	86	146	46	45	35	
2LDS12R-W	3/4	Extended Butt Weld	23	109	45	86	146	46	45	35	
2LDS12C-BV	3/4	Male HTC®	23	118	56	95	97	46	45	35	Rc 1/8
2LDS12C-FV	3/4	Swivel Female HTC®	23	118	56	95	146	46	45	35	Rc 1/8
2LDS12C-W	3/4	Extended Butt Weld	23	118	56	95	146	46	45	35	Rc 1/8



SPECIFICATIONS					
Size	Pressure	Tomp	Cv	Leak	Rates
SIZE	Fressure	Temp.	CV	Inboard	Across Seat
3/4	1MPa (150 psi)	-10 to 60°c	2.2	3X10 ⁻¹² pa•m³/sec Helium	3X10 ⁻⁹ pa•m³/sec Helium

STRUCTURE					
	Parts	Material			
1	Body	316L Stainless Steel			
2	Seat	PCTFE/PI (Polyimide)			
3	Diaphragm	Co-Cr-Ni Alloy			
4	Handle/Act	Aluminum			

ORDERING INFORMATIONFor ordering, see page 416



EV SERIES

LOW-PRESSURE MODEL

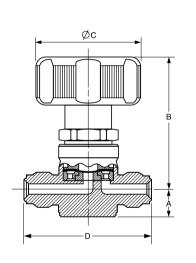
Metal Diaphragm Valves

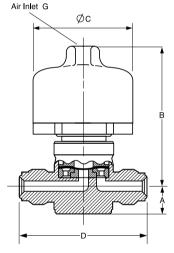
The EV Series is a family of standard models from the Ultra Clean Valve Series, which are made according to HP specifications. These models come with connection joints in three sizes, 1/4", 3/8" and 1/2", as standard. These valves implement the traditional UCV 2LD Series design concept of high reliability.

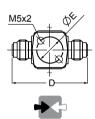
- Surface roughness of the gas contact area held to Ry ≤ 2.5 micro meter as standard.
- Operable over a wide range of flow rates up to 1 MPa/150 psi.
- Electropolish surfaces as an option ("-EP").



STANDARD CO	STANDARD CONFIGURATION DIMENSIONS							
Part Number/ep	Size	End Connection	А	В	С	D	E	G
EV4-I	1/4	LET-LOK®	11	(63)	45	(63.5)	25	
EV4C-FV	1/4	Swivel Female HTC®	11	(65)	46	70.6	25	Rc1/8
EV4-BV	1/4	Male HTC®	11	(63)	45	58	25	
EV6-I	3/8	LET-LOK®	17.5	(67.5)	45	(79.4)	28	
EV8-I	1/2	LET-LOK®	17.5	(67.5)	45	(86)	28	
EV8C-FV	1/2	Swivel Female HTC®	17.5	(73.5)	56	100	28	Rc1/8
EV8-BV	1/2	Male HTC®	17.5	(67.5)	45	76	28	



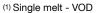


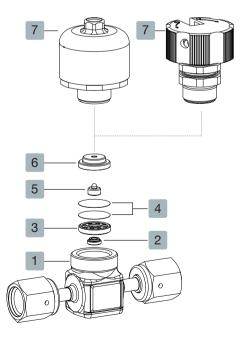


2-Way Flow Pattern

SPECIFICATIONS								
Size	ze Pressure Temp.		Cv	Leak Rates				
SIZE	riessure	sure Temp.		Inboard	Across Seat			
1/4		-10 to 60°c	0.3	3 X 10 ⁻¹²	3 X 10 ^{¬10} Pa m3/sec Helium			
3/8	1MPa (150 psi)	(PCTFE) -10 to	0.7					
1/2	(100 poi)	150°c (PI)	0.7	Helium				

STRUC	STRUCTURE					
	Parts	Material				
1	Body	316L Stainless Steel (1)				
2	Seat	PCTFE/PI (Polyimide)				
3	Seat Holder	316L Stainless Steel				
4	Diaphragm	Co-Cr-Ni Alloy				
5	Act. Button	304 Stainless Steel				
6	Act. Button Holder	Stainless Steel, ASTM 630 H900				
7	Actuation Device	Aluminum				





ORDERING INFORMATION For ordering, see page 416

EVZ SERIES

GENERAL PURPOSE

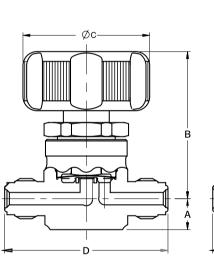
Metal Diaphragm Valves

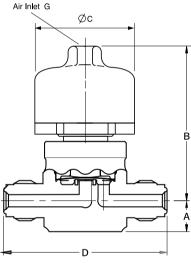
Economic implementations of Ultra-Clean Valves follow the traditions of HMJ UCV technologies.

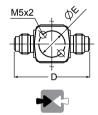
- Available in sizes from 1/4" to 1/2" to support a wide range of connections.
- Standard with a 270-degree rotary handle with an open/close indicator.
- Over 20,000 open/close cycles.
- Electropolished item standard (LET-LOK® joint unpolished).
- Aluminum handle for compact, lightweight geometry.

The open/close indicator works on a follow-up basis. When opening or closing the valve, operate the handle until the handle hits the stopper.

PART NUMBER / DIMENSIONS							
Part Number/ep	Size	End Connection	А	В	С	D	E
EVZS4R-BV	1/4	Male HTC®	11	(53)	45	58	25
EVZS4R-FV	1/4	Swivel Female HTC®	11	(53)	45	70.6	25
EVZS4R-I	1/4	LET-LOK®	11	(53)	45	(63.5)	25
EVZS6R-I	3/8	LET-LOK®	17.5	(58)	45	(79.5)	28
EVZS8R-BV	1/2	Male HTC®	17.5	(58)	45	76	28
EVZS8R-FV	1/2	Swivel Female HTC®	17.5	(58)	45	100	28
EVZS8R-I	1/2	LET-LOK®	17.5	(58)	45	(86)	28





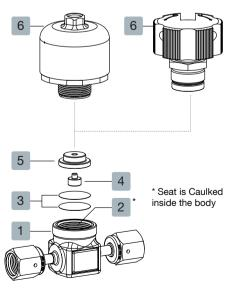


2-Way Flow Pattern



STRUCTURE					
	Parts	Material			
1	Body	316L Stainless Steel (1)			
2	Seat (Caulked)	PCTFE			
3	Diaphragm	Co-Cr-Ni Alloy			
4	Act. Button	304 Stainless Steel			
5	Act. Button Holder	Stainless Steel, ASTM 630 H900			
6	Actuation Device	Aluminum			

(1) Single melt - VOD



ORDERING INFORMATION For ordering, see page 416



2LH SERIES

HIGH-PRESSURE

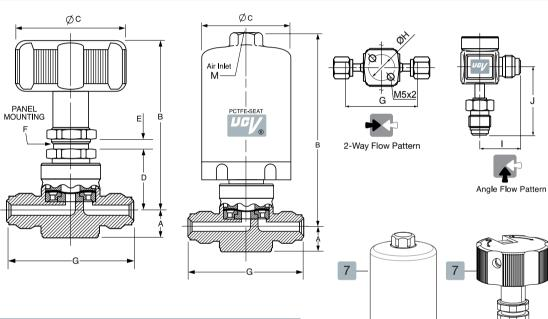
Metal Diaphragm Valves

High-pressure standard models from the Ultra-Clean Valve Series are made according to UHP specifications. These models come with connection joints in 1/4", as a standard. Features include a compact drive geometry and a highly reliable seat structure.

- Can be used as shutoff valves for high-pressure fluids at up to 16.2 MPa/2300 psi.
- Compact designs for minimum footprint.
- Electropolished surfaces
- Optionally ready for 21 MPa/3060 psi (*For 3060 psi, add "-210K" to the valve description). For more information, please contact one of our field representatives.



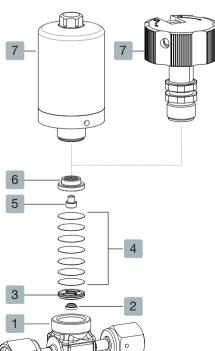
STANDARD CON	STANDARD CONFIGURATION DIMENSIONS												
Part Number/ep	Size	End Connection	А	В	С	D	Е	F	G	Н	1	J	М
2LHS4R-W	1/4	Extended Butt Weld	11	(68)	45	25	(2.5)		47	17			
2LHS4R-BW	1/4	Short Butt Weld	11	(68)	45	25	(2.5)		44.4	17			
2LHA4R-BV	1/4	Male HTC®	11	(68)	45		(2.5)			17	26	45	
2LHS4C-FV	1/4	Swivel Female HTC®	11	(85)	40	25		26	66	17			Rc1/8



SPECIFICATIONS							
Size	Pressure	Temp.	Cv	Leak Rates			
SIZE	riessuie	Temp.	CV	Inboard	Across Seat		
1/4	16.2MPa (2300 psi) OPTION: 21MPa/3060 psi	-10 to 60°c (PCTFE) -10 to 150°c (PI)	0.1	3X10 ^{¬12} pa∙m³/sec Helium	3X10 [¬] ° pa∙m³/sec Helium		

ST	STRUCTURE					
	Parts	Material				
1	Body	Stainless steel, 316L Var or Vim/Var (1)				
2	Seat	PCTFE/PI (Polyimide)				
3	Seat Holder	Stainless steel, 316L Var or Vim/Var (1)				
4	Diaphragm	Co-Cr-Ni Alloy				
5	Act. Button	304 Stainless Steel				
6	Act. Button Holder	Stainless Steel, ASTM 630 H900				
7	Actuation Device	Aluminum				

⁽¹⁾ Per SEMI F20-0305



ORDERING INFORMATION: For ordering, see page 416

2LS SERIES

HIGH-PRESSURE - HIGH-FLOW

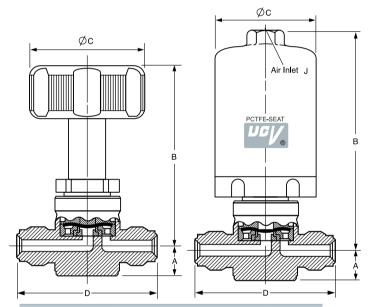
Metal Diaphragm Valves

High-Pressure High-Flow models from the Ultra-Clean Valve Series are made according to UHP specifications. These models come with connection joints in two alternative sizes, 1/4" and 1/2", as a standard. With their compact designs, these valves comfortably fit into High-Pressure High-Flow applications.

- Can be used as shutoff valves for high-pressure fluids at up to 21 MPa/3060 psi.
- A large choice of fluid-specific seat materials is available as an option.
- Electropolished surfaces

For more information, please contact one of our field representatives.

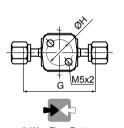
STANDARD CONFIG	STANDARD CONFIGURATION DIMENSIONS												
Part Number/ep	Size	End Connection	А	В	С	D	Е	н	J				
2LSS4C-BW	1/4	Short Butt Weld	11	(89)	40	44.4		25	Rc1/8				
2LSS4C-FV	1/4	Swivel Female HTC®	11	(89)	40	70.6		25	Rc1/8				
2LSS8C-W	1/2	Extended Butt Weld	17.5	(92.5)	40	105		28	Rc1/8				
2LSS8C-BW	1/2	Short Butt Weld	17.5	(92.5)	40	55		28	Rc1/8				



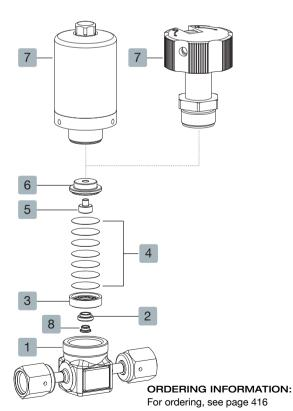
SPEC	SPECIFICATIONS											
Size	Pressure	Temp.	Cv	Leak Rates								
0120	1 1000010	re remp.		Inboard	Across Seat							
1/4	21MPa /	-10 to 40°c (PCTFE)	0.25	3X10 ^{⁻¹2} pa∙m³/sec	3X10 ^{¬1°}							
1/2	3060 psi	-10 to 150°c (PI)	0.27	Helium	pa∙m³/sec Helium							

ST	RUCTURE	
	Parts	Material
1	Body	Stainless steel, 316L Var or Vim/Var (1)
2	Seat	PCTFE/PI (Polyimide)
3	Seat Holder	Stainless steel, 316L Var or Vim/Var (1)
4	Diaphragm	Co-Cr-Ni Alloy
5	Act. Button	304 Stainless Steel
6	Act. Button Holder	Stainless Steel, ASTM 630 H900
7	Actuation Device	Aluminum
8	Seat Retainer	Stainless steel, 316L Var or Vim/Var (1)

⁽¹⁾ Per SEMI F20-0305









EVH SERIES

HP-GRADE, HIGH-PRESSURE VALVE

Metal Diaphragm Valves

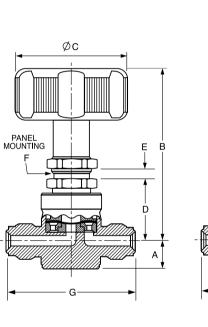
High-pressure standard models from the Ultra-Clean Valve Series are made according to HP specifications. Features include a 2LH-like compact drive geometry and a highly reliable seat structure.

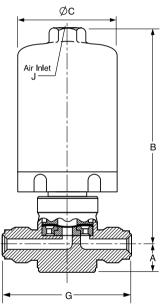
- Can be used as shutoff valves for high-pressure fluids at up to 20.6 MPa/3060 psi*.
- Compact designs for minimum footprint.
- Electropolish surfaces as an option ("-EP").

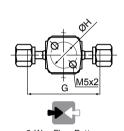
*For 3060 psi, add "-210K" to the valve description



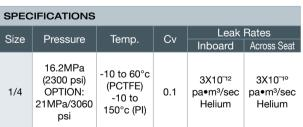
STANDARI	STANDARD CONFIGURATION DIMENSIONS													
Part Number/ep Size End Connection A B C D E F G H									J					
EVH4-I	1/4	LET-LOK®	11	(68)	45	25	(2.5)	17	(63.5)	17				
EVH4-V	1/4	Male HTC®	11	(68)	45	25	(2.5)	17	52	17				
HVH4C-FV	1/4	Swivel Female HTC®	11	(85)	40				66	17	Rc1/8			





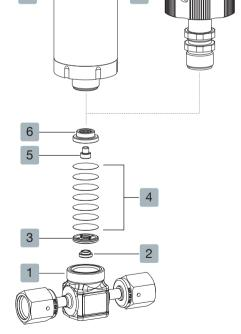


2-Way Flow Pattern



STRUC	CTURE	
	Parts	Material
1	Body	316L Stainless Steel (1)
2	Seat	PCTFE/PI (Polyimide)
3	Seat Holder	316L Stainless Steel
4	Diaphragm	Co-Cr-Ni Alloy
5	Act. Button	304 Stainless Steel
6	Act. Button Holder	Stainless Steel, ASTM 630 H900
7	Actuation Device	Aluminum





ORDERING INFORMATION:

3LD

STANDARD METAL SEAT MODEL

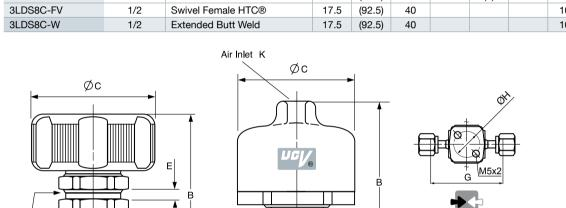
Metal Diaphragm Valves

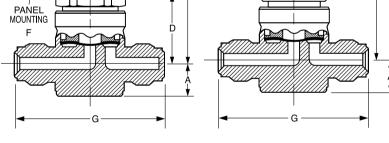
Standard models from the Ultra-Clean Valve Series are made according to UHP specifications. They are the ultimate in metallic diaphragm-operated valves with resins completely removed from their gas contact areas. Available in connection joint sizes of 1/4", 3/8" and 1/2",

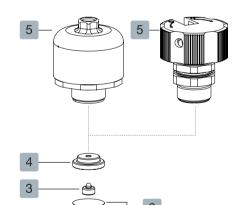
as a standard.

- High-speed replacement of media in a gas or liquid state.
- Extensive records of proven performance on corrosive gases (such as HCl and F2).
- Designs can be customized to meet specific needs.
- Electropolished surfaces

STANDARD CONFIGURATION DIMENSIONS												
Part Number/ep	Size	End Connection	А	В	С	D	Е	F	G	Н	k	
3LDS4R-BV	1/4	Male HTC®	11	(63)	45	29	(4)	23	58	25		
3LDS4C-W	1/4	Extended Butt Weld	11	(89)	34				89	25	Rc1/8	
3LDS4C-BW	1/4	Short Butt Weld	11	(89)	34				44.4	25	Rc1/8	
3LDS6R-W	3/8	Extended Butt Weld	17.5	(67.5)	45	32.5	(4)	23	105	28		
3LDS8C-FV	1/2	Swivel Female HTC®	17.5	(92.5)	40				100	28	Rc1/8	
3LDS8C-W	1/2	Extended Butt Weld	17.5	(92.5)	40				105	28	Rc1/8	







2-Way Flow Pattern

SPEC	SPECIFICATIONS												
Size	Pressure	Temp.	Cv	Leak Rates									
SIZE	Fressure	Temp.	CV	Inboard	Across Seat								
1/4	4140		0.3	3X10 ⁻¹²	2X10 ⁻⁸								
3/8	1MPa (150 psi)	-10 to150°c	0.7	pa•m³/sec	pa•m³/sec Helium								
1/2	(100 psi)		0.7	Helium									

ST	RUCTURE	
	Parts	Material
1	Body	Stainless steel, 316L Var or Vim/Var (1)
2	Diaphragm	Co-Cr-Ni Alloy
3	Act. Botton	304 Stainless Steel
4	Act. Botton Holder	Stainless Steel, ASTM 630 H900
5	Actuation Device	Aluminum





3LT SERIES

HIGH-TEMPERATURE METAL SEAT

Metal Diaphragm Valves

The highest-ranking grade of high-temperature models from the Ultra-Clean Valve Series are made according to UHP specifications. It is the ultimate in metallic diaphragm-operated valves with resins completely removed from their gas-contact areas. These valves can be used at temperatures of up to 250°C.

■ Best suited for use as MOCVD changeover valves.



STANDARD CO	STANDARD CONFIGURATION DIMENSIONS												
Part Number/ep	Size	End Connection	А	В	С	D	Е	F	G	ı	J	L	
3LTS8D-BV	1/2	Male HTC®	17.5	(67.5)	45	32.5	(4)	23	76	28			
3LTS8C-W	1/2	Extended Butt Weld	17.5	(92.3)	40				105	28	29.2	Rc1/8	
3LTS8C-BW	1/2	Short Butt Weld	17.5	(92.3)	40				55	28	29.2	Rc1/8	

SPEC	SPECIFICATIONS											
Size	Pressure	Temp.	Cv	Leak	Rates							
SIZE	Pressure	remp.	CV	Inboard	Across Seat							
1/2	1MPa (150 psi)	-10 to 250°c	0.7	3X10 ⁻¹² pa•m³/sec Helium	2X10 ⁻⁶ pa∙m³/sec Helium							

STRU	JCTURE				ØC Air Inlet
	Parts	Material			LEI LOKI78
1	Body	316L Stainless Ste	el		
2	Diaphragm	Co-Cr-Ni Alloy			
3	Handle/Act	Aluminum		Air I	nlet L
		M5x2	2	ØC PANEL MOUNTING D A	PCTFE-SEAT B
		2-Way Flow Pattern		← G ←	- G - →

ORDERING INFORMATION:

3LE SERIES

COMPACT METAL SEAT MODEL

Metal Diaphragm Valves

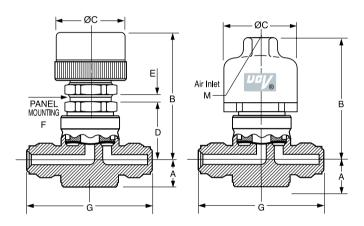
The highest-ranking grade of high-pressure-high-flow models from the Ultra-Clean Valve Series are made according to UHP specifications. It is the ultimate in metallic diaphragm-operated valves with resins completely removed from their gas-contact areas. Their minimized valve internal volumes also best recommended them for use in liquid source supply applications.

- Compact designs for minimum footprint.
- High-speed replacment of fluids in a gas or liquid state.
- Electropolished surfaces.

For details, please contact one of our field representatives.



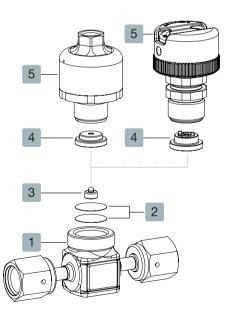
STANDARD CONI	STANDARD CONFIGURATION DIMENSIONS												
Part Number/ep	Size	End Connection	А	В	С	D	E	F	G	K	М		
3LES2Q-BV	1/8	Male HTC®	8	(51)	30	23	(4)	15	41	15			
3LES4Q-W	1/4	Extended ButtWeld	11	(52)	30	24.5	(4)	17	47	17			
3LES4C-BW	1/4	Short ButtWeld	11	(54)	32	24.5	(4)	17	44.4	17	Rc1/8		
3LES4C-FV	1/4	Swivel Female HTC®	11	(54)	32				66	17	Rc1/8		

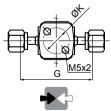


SPECIFICATIONS									
Ci=0	Pressure	Temp.	Cv	Leak Rates					
Size				Inboard	Across Seat				
1/8	1MPa (150 psi)	-10 to 150°c	0.05	3X10 ⁻¹²	1X10 ⁻⁹ pa•m³/sec Helium				
1/4		-10 to 150 C	0.1	pa•m³/sec Helium					

ST	STRUCTURE							
	Parts	Material						
1	Body	Stainless steel, 316L Var or Vim/Var(1)						
2	Diaphragm	Co-Cr-Ni Alloy						
3	Act. Button	304 Stainless Steel						
4	Act. Button Holder	Stainless Steel, ASTM 630 H900						
5	Actuation Device	Aluminum						

⁽¹⁾ Per SEMI F20-0305





2-Way Flow Pattern

ORDERING INFORMATION

3LS SERIES

HIGH-PRESSURE-HIGH-FLOW METAL SEAT

Metal Diaphragm Valves

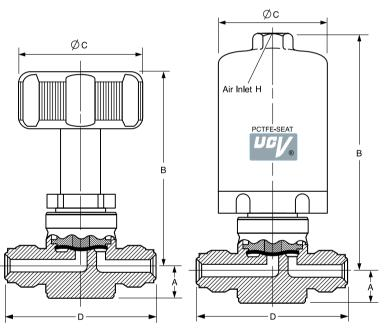
The highest-ranking grade of high-pressure-high-flow models from the Ultra-Clean Valve Series are made according to UHP specifications. It is the ultimate in metallic diaphragm-operated valves with resins completely removed from their gas-contact areas. With their compact designs, these valves comfortably fit into highpressure high-flow applications.

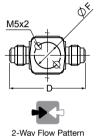
- Can be used as shutoff valves for high-pressure fluids at up to 21 MPa/3060 psi.
- Compact designs for minimum footprint.
- Extensive records of proven performance on corrosive gases (such as HCl and F2).
- Electropolished surfaces

For more information, please contact one of our field representatives.

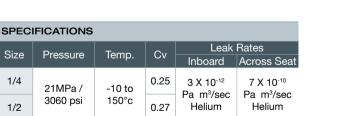


STANDARD CONFIGURATION DIMENSIONS									
Part Number/ep	Size	End Connection	А	В	С	D	F	G	н
3LSS4R-W	1/4	Extended Butt Weld	11	(71)	45	89	25	M5	
3LSS4R-BW	1/4	Butt Weld	11	(71)	45	44.4	25	M5	
3LSS4C-FV	1/4	Swivel Female HTC®	11	(89)	40	70.6	25	M5	Rc1/8
3LSS8C-W	1/2	Extended Butt Weld	17.5	(92.5)	40	105	28	M5	Rc1/8
3LSS8C-BW	1/2	Short Butt Weld	17.5	(92.5)	40	55	28	M5	Rc1/8



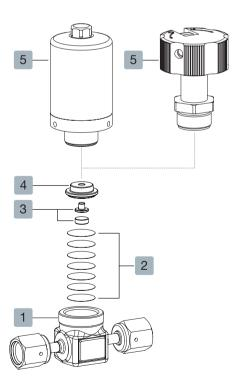


2-Way Flow Pattern



STRUCTURE							
	Parts	Material					
1	Body	Stainless steel, 316L Var or Vim/Var(1)					
2	Diaphragm	Co-Cr-Ni Alloy					
3	Act. Botton Set	304 Stainless Steel					
4	Act. Botton Holder	Stainless Steel, ASTM 630 H900					
5	Actuation Device	Aluminum					





ORDERING INFORMATION:

For ordering, see page 416

1/4

1/2

3LH SERIES

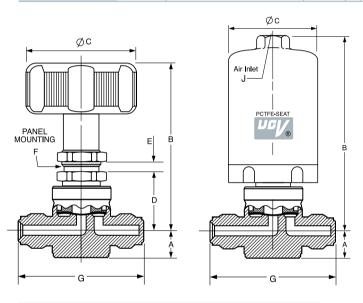
HIGH-PRESSURE METAL SEAT

Metal Diaphragm Valves

The highest-ranking grade of high-pressure-high-flow models from the Ultra-Clean Valve Series are made according to UHP specifications. It is the ultimate in metallic diaphragm-operated valves with resins completely removed from their gas-contact areas. It can be used to supply corrosive gases (such as HCl and F2) at high pressures.

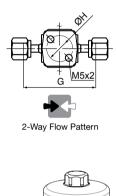
- Can be used as shutoff valves for high-pressure fluids at up to 16.2 MPa/2300 psi.
- Compact designs for minimum footprint.
- Electropolished surfaces
- Optionally ready for 21 MPa/3060 psi (*For 3060 psi, add "-210K" to the valve description). For more information, please contact one of our field representatives.

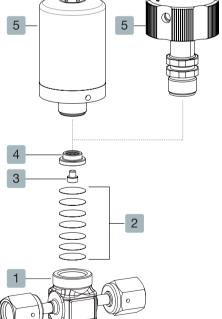
STANDARD CONFIGURATION DIMENSIONS											
Part Number/ep	Size	End Connection	А	В	С	D	Е	F	G	Н	J
3LHS2R-BV	1/8	Male HTC®	8	(67)	43	23	(2.5)	16	41	15	
3LHS4R-W	1/4	Extended Butt Weld	11	(68)	45	25	(2.5)	17	47	17	
3LHS4R-BW	1/4	Short Butt Weld	11	(68)	45	25	(2.5)	17	44.4	17	
3LHS4C-FV	1/4	Swivel Female HTC®	11	(85)	40				66	17	Rc1/8

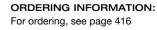


SPECIFICATIONS									
Size	Pressure	Temp.	Cv	Leak Rates Inboard Across Seat					
1/4	16.2MPa (2300 psi) OPTION: 21MPa/3060 psi	-10 to 150°c	0.1	3X10 ^{¬12} pa•m³/sec Helium	3X10 ⁻¹⁰ pa•m³/sec Helium				

STRUCTURE							
	Parts	Material					
1	Body	Stainless steel, 316L Var or Vim/Var(1)					
2	Diaphragm	Co-Cr-Ni Alloy					
3	Act. Button	304 Stainless Steel					
4	Act. Button Holder	Stainless Steel, ASTM 630 H900					
5	Actuation Device	Aluminum					



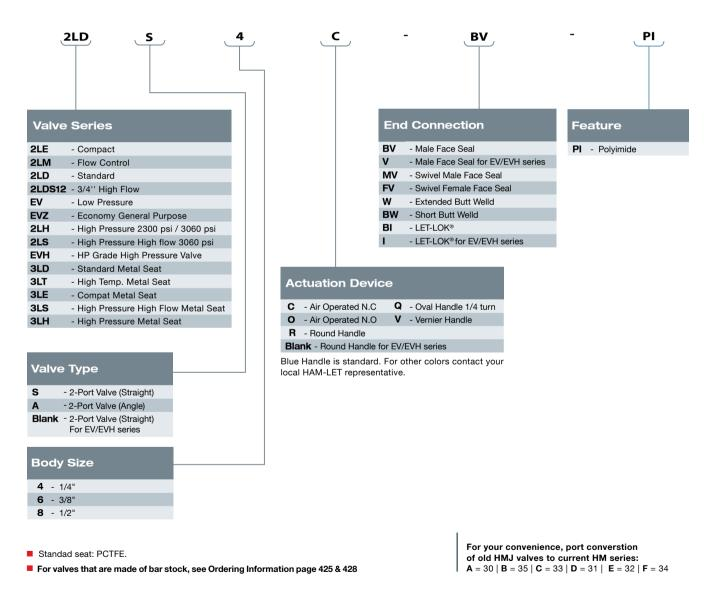






⁽¹⁾ Per SEMI F20-0305

ORDERING INFORMATION



Warning! For your safety

The system designer and user have the sole responsibility for selecting products suitable for their special application requirements, ensuring their safe and troublefree installation, operation, and maintenance. Application details, material compatibility and product ratings should all be considered for each selected product. Improper selection, installation or use of products can cause property damage or personal injury.

SEAT MATERIAL SELECTION	ı					
Gas	Molecular Formula	State*	Seat Materials** Diaphragm Valve			
			PCTFE	Pi	Metal	
AMMONIA	NH₃	L.G	0	Δ	0	
ARGON	Ar	G	[©]	[©]	[©]	
ARSINE	ASH₃	C.G	[©]	[©]	[©]	
BORON TRICHLORIDE	BCl₃	L.G	0	Δ	0	
BORON TRICHLORIDE	BF₃	C.G	0	Δ	0	
CHLORINE	Cl₃	L.G	0	X	0	
DIBORANE	B ₂ H ₆	C.G	0	0	0	
DICHLORO SILANE	SiH ₂ Cl ₂	L.G	0	Δ	0	
DISILANE	Si ₂ H ₆	G	0	0	0	
DI-CHLORO DI-FLUORO METHANE	CCI ₂ F ₂	L.G	[©]	[△]	[©]	
MONO-CHLORO TRI-FLUORO METHANE	CCIF₃	L.G	[©]	[Δ]	[©]	
TETRA FLUORO METHANE	CF ₄	G	[©]	[©]	[©]	
TRI FLUORO METHANE	CHF₃	L.G	[©]	[©]	[©]	
HEXA-FLUORO METHANE	C ₂ F ₄	L.G	[©]	[©]	[©]	
HELIUM	He	G	[©]	[©]	[©]	
HYDROGEN	H ₂	G	[©]	[©]	[©]	
HYDROGEN BROMIDE	HBr	C.G	Δ	[X]	0	
HYDROGEN CHLORIDE	HCI	L.G	0	Х	0	
HYDROGEN SULFIDE	H₂S	L.G	0	X	0	
NITOROGEN	N ₂	G	[©]	[©]	[©]	
NITOROGEN TRIFLUORIE	NF₃	G	[©]	[©]	[©]	
NITOROGEN OXIDE	N ₂ O	L.G	Δ	0	0	
OXIGEN	O ₂	G	[©]	[©]	[©]	
PHOSPHINE	PH₃:PURE PH₃:MIX	G	0	0	0	
SILANE	SiH₄	G	0	0	0	
SILICON TERACHLORID	SiCI ₄	L.G	0	Δ	0	
SULFER HEXAFLORIDE	SF ₆	L.G	0	0	0	
TUNGSTEN HEXAFLUORIDE	WF ₆	L.G	0	Δ	0	

^{*} STATE-L.G: LIQUEFIED GAS C.G: COMPRESSED GAS G:GAS

Warning! For your safety

The system designer and user have the sole responsibility for selecting products suitable for their special application requirements, ensuring their safe and trouble-free installation, operation, and maintenance. Application details, material compatibility and product ratings should all be considered for each selected product. Improper selection, installation or use of products can cause property damage or personal injury.

UCV, Rev 04, January 2014



^{**} SEAT MATERIALS - ©: VERY GOOD O: GOOD A: CAUTION X: POOR

